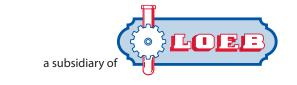


1-877-886-0440 (*) 1-773-548-4131 (*) 1-773-548-2608 (FAX)

WWW.LOEBWINTERNITZ.COM

REF	QTY	OEM	MODEL	S/N	YEAR	EQUIP REF#	DESCRIPTION	LOCATION
COMBI-LIFT MULT								
LTS - '452	1	CombiLift	C140140LA49	13413	2012		14,000 pound 3-Stage Propane Multi-Directional Forklift	Plant A
PLASMA/TORCH C	UTTING TAI	BLES						
LTS - '270	1	Esab	Avenger 1-14	00-VISPC-5077	2000		CNC 2-Torch Plasma Cutting Table with 14 ft x 50 ft Burn Table, CNC Controls, (2) Esab ESP-600C 600 Amp Plasma Power Supplies, (2) Prest-O-Weld WC-70 Coolant Circulators	Building B - High Bay Burning Area
LTS - '271	1	Esab	CM-300	94-2000-3487	1999 (New Controls 2004 approx.)		8-Torch Oxy and 2-Plasma Burning Table with Voyager Hypertherm CNC Controls, 12 1/2 ft x 40 ft Burn Table, (2) Esab ESP300 300 Amp Plasma Power Supplies, (2) Prest-O-Weld WC-70 Coolant Circulators	Bay Burning Area
LTS - '031	1	Airco					10-Head (approx.) Torch Track Burner Gas Cutting Machine	Building A - Low Bay
SEAM WELDERS								
LTS - '176	1	Bancroft			2003 (Retrofitted in 2008)		Gantry Type Quad Head Seam Welder, Track Mounted, with (4) Lincoln Powerwave 455M 450 Amp Constant Voltage DC Arc Welder, and Miller Deltaweld 451 450 Amp Contant Voltage DC Arc Welder with Controls	Building D
ROBOTIC WELDIN	G CELLS							
LTS - '065	1					Cell 1	Lot - Robotic Welding System, to Include: Lot No. XX to Lot No. XX (Sold - Subject to Piecemeal Bids)	Plant A - High Bay
LTS - '066	1	Fanuc	Arc Mate 120iL		1998	Cell 1	6-Axis Welding Robot with Fanuc System R-J2 Controller (Sold - Subject to Bulk Bid)	Plant A - High Bay
LTS - '067	1	Lincoln	Power Wave 450	U1971017806	1997	Cell 1	450 Amp Constant Voltage DC Arc Welder with Bernard Cooler (Sold - Subject to Bulk Bid)	Plant A - High Bay
LTS - '068	1	Aronson	RFB30-SD	981	1998	Cell 1	3,000 lb. Welding Positioner with 36 in x 36 in Platen and Tailstock (Sold - Subject to Bulk Bid)	Plant A - High Bay
LTS - '069	1					Cell 1	Torch Cleaning Station (Sold - Subject to Bulk Bid)	Plant A - High Bay
LTS - '070	1					Cell 1	Safety Fencing (Sold - Subject to Bulk Bid)	Plant A - High Bay
LTS - '072	1					Cell 2	Lot - Robotic Welding System, to Include: Lot No. XX to Lot No. XX (Sold - Subject to Piecemeal Bids)	Plant A - High Bay
LTS - '073	1	Fanuc	Arc Mate 120iB		2003	Cell 2	6-Axis Welding Robot with Fanuc System R-J3iB Controller (Sold - Subject to Bulk Bid)	Plant A - High Bay
LTS - '074	1	Lincoln	Power Wave 455M			Cell 2	450 Amp Constant Voltage DC Arc Welder with Bernard Cooler (Sold - Subject to Bulk Bid)	Plant A - High Bay
LTS - '075	1					Cell 2	Welding Positioner with 36 in x 36 in Platen and Tailstock (Sold - Subject to Bulk Bid)	Plant A - High Bay
LTS - '076	1					Cell 2	Welding Positioner with 36 in x 36 in Platen and Tailstock (Sold - Subject to Bulk Bid)	Plant A - High Bay
LTS - '077	1	Brenner	831.0625	8289	2006	Cell 2	Torch Cleaning Station (Sold - Subject to Bulk Bid)	Plant A - High Bay
LTS - '078	1					Cell 2	Safety Fencing with Rollshield Curtains (Sold - Subject to Bulk Bid)	Plant A - High Bay
LTS - '082	1					Cell 3	Lot - Robotic Welding System, to Include: Lot No. XX to Lot No. XX (Sold - Subject to Piecemeal Bids)	Plant A - High Bay
LTS - '083	1	Fanuc	Arc Mate 120iL		1999	Cell 3	6-Axis Welding Robot with Fanuc System R-J3 Controller (Sold - Subject to Bulk Bid)	Plant A - High Bay
LTS - '084	1	Lincoln	Power Wave 450	U1990912694	1999	Cell 3	450 Amp Constant Voltage DC Arc Welder with Bernard Cooler (Sold - Subject to Bulk Bid)	Plant A - High Bay
LTS - '085	1	Koike Aronson	MSB/CB-TRK	123795		Cell 3	Welding Positioner with 36 in x 36 in Platen and Tailstock (Sold - Subject to Bulk Bid)	Plant A - High Bay
LTS - '086	1	Koike Aronson	MSB/CB-TRK	123795		Cell 3	Welding Positioner with 36 in x 36 in Platen and Tailstock (Sold - Subject to Bulk Bid)	Plant A - High Bay





1-877-886-0440 (§) 1-773-548-4131 (§) 1-773-548-2608 (FAX)

WWW.LOEBWINTERNITZ.COM

REF	QTY	OEM	MODEL	S/N	YEAR	EQUIP REF#	DESCRIPTION	LOCATION
LTS - '087	1					Cell 3	Torch Cleaning Station (Sold - Subject to Bulk Bid)	Plant A - High Bay
LTS - '088	1					Cell 3	Safety Fencing with Rollshield Curtains (Sold - Subject to Bulk Bid)	Plant A - High Bay
LTS - '093	1					Cell 4	Lot - Robotic Welding System, to Include: Lot No. XX to Lot No. XX (Sold - Subject to Piecemeal Bids)	Plant A - High Bay
LTS - '094	1	Fanuc	Arc Mate 120iL		1999	Cell 4	6-Axis Welding Robot with Fanuc System R-J3 Controller (Sold - Subject to Bulk Bid)	Plant A - High Bay
LTS - '095	1	Lincoln	Power Wave 450	U1010821959	2001	Cell 4	450 Amp Constant Voltage DC Arc Welder with Bernard Cooler (Sold - Subject to Bulk Bid)	Plant A - High Bay
LTS - '096	1	Preston-Eastin	RHSTS	RHSTS-40-13		Cell 4	Welding Positioner with 36 in x 36 in Platen and Tailstock (Sold - Subject to Bulk Bid)	Plant A - High Bay
LTS - '097	1	Preston-Eastin	RHSTS	RHSTS-40-14		Cell 4	Welding Positioner with 36 in x 36 in Platen and Tailstock (Sold - Subject to Bulk Bid)	Plant A - High Bay
LTS - '098	1					Cell 4	Torch Cleaning Station (Sold - Subject to Bulk Bid)	Plant A - High Bay
LTS - '099	1					Cell 4	Safety Fencing (Sold - Subject to Bulk Bid)	Plant A - High Bay
PLATE BENDING R	OLLS							
LTS - '059	1	Bertsch		7933			10 ft Power Plate Bending Rolls with Hydraulic Drop End, 9 1/2 in Roll Diameter	Plant A - High Bay
LTS - '016	1	Bertsch		8375			72 in Power Plate Bending Rolls, 6 in diameter Rolls	Building A - Low Bay
PRESS BRAKES								Buy
LTS - '056	1	Pacific	400-16	1427			400 Ton x 16 ft Hydraulic Press Brake, 124 in between Housing, 3/4 in - 1 5/16 Max Capacity, 266 Ton Punching Capacity with Link Safety System (Front Apron in Ground)	Plant A - High Bay
LTS - '058	1	Cincinnati			1967		20 ft Mechanical Press Brake, 150 in between Housing, Front Operated Back Gauge, Link Safety System, and Baldor Dynamic Brake	Plant A - High Bay
LTS - '057	1	Steelweld	14-6	M-1960			14 ga. x 8 ft Mechanical Press Brake, 78 in between Housing, 8 ft - 3/8 in, 6 ft - 1/2 in, Baldor Dynamic Brake	Plant A - High Bay
LTS - '131	2						Racks, with Press Brake Dies	Plant A - High Bay
SHOT BLAST CLEA	NERS							
LTS - '363	1	Pangborn	ES-1821	ES1821-S00655	2001		6 ft wide x 8 ft long Conveyorized Pass-Thru Shot Blast Cleaner, (4) 25 HP Blast Wheels, 36 ft Overall Roller Conveyor	Building C
SKID STEER LOAD	ERS							
LTS - '457	1	Gehl	4640 Turbo	GHL04640J00308 043	2008		2-Speed Skid Steer Loader	Throughout
BOOM LIFTS								
LTS - '458	1	Genie Boom	Z-30	30-Z30-2982			Electric Boom Manlift	Throughout
IRONWORKERS								T
LTS - '374	1	Scotchman	12012-24M	50751M11100	2000		120 Ton Hydraulic Ironworker, 6 in x 6 in x 1/2 in Angle cap., 24 in Shear	Plant A - High Bay
RADIAL ARM DRII	LS							
LTS - '302	1	Giddings & Lewis Bickford		956-0647775			5 ft x 16 in Radial Arm Drill with 48 in x 72 in Base and Box Table	Building B - Low Bay Machining
LTS - '161	1	Cincinnati Bickford	Superservice				5 ft x 12 in Radial Arm Drill, 36 in x 9 ft Base and Box Table	Building D
LTS - '301	1	American	Hole Wizard				4 ft x 13 in Radial Arm Drill with 36 in x 66 in Base and Box Table	Building B - Low Bay Machining





4131 S. STATE STREET $\{\widehat{\ \ }\}$ CHICAGO, IL 60609 USA $\{\widehat{\ \ }\}$ AUCTIONS@LOEBWINTERNITZ.COM

1-877-886-0440 (1-773-548-4131 (1-773-548-2608 (FAX)

WWW.LOEBWINTERNITZ.COM

REF	QTY	OEM	MODEL	S/N	YEAR	EQUIP REF#	DESCRIPTION	LOCATION
LTS - '372	1	Ikeda					4 ft x 12 in Radial Arm Drill with 36 in x 56 in Base and Box Table	Building C
VERTICAL TURRET	LATHES							
LTS - '343	1	Bullard		24682			42 in Vertical Turret Lathe	Building B - FMC Platform Area
LTS - '303	1	Bullard		24302			42 in Vertical Turret Lathe	Building B - Low Bay Machining
LATHES								Day Macmining
LTS - '420	1	Powermatic	2557TH	88311			12 in x 30 in Bench Lathe, 8 in 3-Jaw Chuck, Cross Slide and Tail Stock	Building B - Maintenance
VERTICAL & HORIZ	ZONTAL BAN	ID SAWS						
LTS - '369	1	Peerless	VB-181C	881212	2000		18 in x 20 in Vertical Tilt Frame Band Saw with Power Clamping	Building C
LTS - '002	1	DoAll					Horizontal Band Saw	Building C
VERTICAL MILLIN	G MACHINE							
LTS - '417	1	Bridgeport	Series I	183874	1977		2 HP Vertical Milling Machine, 9 in x 42 in Power Feed Table, 60-4,200 RPM with Acu-Rite 2 Axis Digital Readout	2- Building B - Maintenance
TUBE & PIPE BEND	ERS AND NO	OTCHERS	,	•	_			
LTS - '009	1	Racine	5-1000	oF2DFSH02503	1963		Hydraulic Pipe Bender	Building A - Low Bay
LTS - '367	1	Mittler Brothers					Single Speed Ultimate Tube Notcher	Building C
THREADERS				•				
LTS - '344	1	Landis	32C		1955		Threader with 32Rx14 Head	Building B - FMC Platform Area
DEBURRING EQUI	PMENT							
LTS - '283	1	Supersheen	EB3	59			36 in Tumble Deburrer	Building B - High Bay Burning Area
MARKERS								
LTS - '062	1	Schmidt	4X4C	16005	2008		Styliner Marker with Schmidt MS-WIN-XPE Controls	Plant A - High Bay
PLASMA CUTTERS								
LTS - '019	1	Hypertherm	Powermax1100	1100-016140			Plasma Cutting System	Building A - Low
LTS - '033	1	Hypertherm	Max40				Plasma Cutting System	Bay Building B - Hood
 L1	1	Thermal Dynamics		D5298418923			Plasma Cutting System	Area Maintenance
I		Ĭ						
OVER (75) WELDEI	RS							
LTS - '373	1	Pro Weld	Arc 1850				Stud Welder	Building C
L2	1	Lincoln	Power Wave S500	U11404045404	2014		500 Amp Constant Voltage DC Arc Welder with Lincoln 84 Powerfeed Feeder and Cart	Plant A - High Bay
	1	Lincoln	Power Wave S500	U1140412268	2014		500 Amp Constant Voltage DC Arc Welder with Lincoln 84 Powerfeed Feeder and Cart	Plant A - High Bay
LTS - '180	1	Lincoln	Power Wave 455M	U1120413116	2012		450 Amp Constant Voltage DC Arc Welder with Lincoln 10M Powerfeed Feeder	Building D
LTS - '050	1	Lincoln	Power Wave 455M	U1120411698	2012		450 Amp Constant Voltage DC Arc Welder with Lincoln 10M Powerfeed Feeder	Plant A - High Bay
LTS - '164	1	Lincoln	Power Wave 455M	U1120400390	2012		450 Amp Constant Voltage DC Arc Welder with Lincoln 10M Powerfeed Feeder	Building D
LTS - '051	1	Lincoln	Power Wave 455M	U1080803010	2008		450 Amp Constant Voltage DC Arc Welder with Lincoln 10M Powerfeed Feeder	Building B - Hood Area



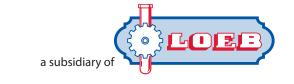


4131 S. STATE STREET $\{\widehat{\ \ }\}$ CHICAGO, IL 60609 USA $\{\widehat{\ \ }\}$ AUCTIONS@LOEBWINTERNITZ.COM

1-877-886-0440 (§) 1-773-548-4131 (§) 1-773-548-2608 (FAX)

WWW.LOEBWINTERNITZ.COM

REF	QTY	OEM	MODEL	S/N	YEAR	EQUIP REF#	DESCRIPTION	LOCATION
LTS - '060	1	Lincoln	Power Wave 455M	U1080711082	2008		450 Amp Constant Voltage DC Arc Welder with Lincoln 10M Powerfeed Feeder	Plant D - High Bay
LTS - '157	1	Lincoln	Power Wave 455M	U1080711089	2008		450 Amp Constant Voltage DC Arc Welder with Lincoln 10M Powerfeed Feeder	Building B - Low Bay
LTS - '158	1	Lincoln	Power Wave 455M	U1080802996	2008		450 Amp Constant Voltage DC Arc Welder with Lincoln 10M Powerfeed Feeder	Building B - Platform
LTS - '008	1	Lincoln	Power Wave 455M	U1070605762	2007		450 Amp Constant Voltage DC Arc Welder with Lincoln 10M Powerfeed Feeder with Column Mounted Boom	Building A - Low Bay
LTS - '163	1	Lincoln	Power Wave 455M	U1070605757	2007		450 Amp Constant Voltage DC Arc Welder with Lincoln 10M Powerfeed Feeder	Building D
LTS - '179	1	Lincoln	Power Wave 455M	U1070605763	2007		450 Amp Constant Voltage DC Arc Welder with Lincoln 10M Powerfeed Feeder	Building D
LTS - '347	1	Lincoln	Power Wave 455M	U1070605767	2007		450 Amp Constant Voltage DC Arc Welder with Lincoln 10M Powerfeed Feeder	Building B - FMC Platform Area
LTS - '064	1	Lincoln	Power Wave 455	U1990208672	1999		450 Amp Constant Voltage DC Arc Welder with Lincoln 10M Powerfeed Feeder	Plant A - High Bay
LTS - '155	1	Lincoln	Power Wave 455	U1990603741	1999		450 Amp Constant Voltage DC Arc Welder with Lincoln Powerfeed Feeder, Boom and Base with Forklift Slots	Building D
LTS - '242	1	Lincoln	Power Wave 455	U1990208675	1999		450 Amp Constant Voltage DC Arc Welder with Lincoln Powerfeed Feeder	Building B - Low Bay Welding
LTS - '435	1	Lincoln	Power Wave 455	U1990834476	1999		450 Amp Constant Voltage DC Arc Welder with Lincoln Powerfeed Feeder	Building A - Low Bay
LTS - '014	1	Lincoln	Power Wave 455M	U1990834463			450 Amp Constant Voltage DC Arc Welder with Lincoln 10M Powerfeed Feeder with Column Mounted Boom	Building A - High Bay
LTS - '091	1	Lincoln	Power Wave 455	U1990603750	1999		450 Amp Constant Voltage DC Arc Welder with Lincoln Powerfeed Feeder, Boom and Base with Forklift Slots	Plant A - High Bay
LTS - '092	1	Lincoln	Power Wave 455	U1990603739	1999		450 Amp Constant Voltage DC Arc Welder with Lincoln Powerfeed Feeder, Boom and Base with Forklift Slots	Plant A - High Bay
LTS - '101	1	Lincoln	Power Wave 455	U1990603748	1999		450 Amp Constant Voltage DC Arc Welder with Lincoln Powerfeed Feeder, Boom and Base with Forklift Slots	Plant A - High Bay
LTS - '090	1	Lincoln	Power Wave 455	U1990208666	1999		450 Amp Constant Voltage DC Arc Welder with Lincoln Powerfeed Feeder, Boom and Base with Forklift Slots	Plant A - High Bay
LTS - '240	1	Lincoln	Power Wave 455	U1990208650	1999		450 Amp Constant Voltage DC Arc Welder with Lincoln Powerfeed Feeder	Building B - FMC Platform Area
LTS - '177	1	Lincoln	Power Wave 455	U1980913512	1998		450 Amp Constant Voltage DC Arc Welder with Lincoln Powerfeed Feeder	Building D
LTS - '012	1	Lincoln	, , ,	U1970907455	1997		450 Amp Constant Voltage DC Arc Welder with Miller Powerfeed Feeder	Building A - Low Bay
L6	1	Lincoln	Power Wave 455	U1080803007			450 Amp Constant Voltage DC Arc Welder with Feeder	Plant D - High Bay
	1	Lincoln	Power Wave 455				450 Amp Constant Voltage DC Arc Welder with Lincoln 10M Powerfeed Feeder	Building A - Low Bay
LTS - '165	1	Lincoln	Power Wave 455M				450 Amp Constant Voltage DC Arc Welder with Lincoln 10M Powerfeed Feeder S/N: U1070600896	Building D
LTS - '286	1	Lincoln	DC-600	U1990305889	1999		600 Amp Constant Voltage Constant Current DC Arc Welder with Lincoln LN-9 Wire Feeder (not in use)	Building B - High Bay Burning Area
LTS - '181	1	Lincoln	DC-600	U1940714982	1994		600 Amp Constant Voltage DC Arc Welder with Multi-Process Switch and Lincoln LN-7 Wire Feeder (not in use)	Building B - High Bay Burning Area
LTS - '284	1	Lincoln	DC-600	U1940714959	1994		600 Amp Constant Voltage Constant Current DC Arc Welder with Lincoln LN-9 Wire Feeder (not in use)	Building B - High Bay Burning Area





1-877-886-0440 (*) 1-773-548-4131 (*) 1-773-548-2608 (FAX)

WWW.LOEBWINTERNITZ.COM

REF	QTY	OEM	MODEL	S/N	YEAR	EQUIP REF#	DESCRIPTION	LOCATION
LTS - '365	1	Lincoln	Idealarc R3R500	U1980502667			500 Amp DC Arc Welder	Building C
LTS - '171	1	Lincoln	Idealarc TM-500- 500	AC261688			500 Amp AC/DC Arc Welder	Building D
LTS - '427	1	Lincoln	Idealarc TM-500- 500	AC261688			500 Amp AC/DC Arc Welder	Building B - Maintenance
LTS - '169	1	Lincoln	DC-400	U1041010657	2004		400 Amp Constant Current Constant Voltage Mig Welder with Multi-Process Switch and Lincoln LN-10 Wire Feeder	Building D
LTS - '004	1	Lincoln	DC-400	U1041010653	2004		400 Amp Mig Welder with Lincoln LN-9 Wire Feeder (not in use)	Building F - Warehouse
LTS - '243	1	Lincoln	DC-400	U1970907894	1997		400 Amp Constant Current Constant Voltage Mig Welder with Lincoln Powerfeed Feeder, Boom and Base with Forklift Slots	Building B - Low Bay Welding
LTS - '346	1	Lincoln	DC-400	U1970813694	1997		400 Amp Constant Voltage Constant Current DC Arc Welder with Lincoln LN-9 Wire Feeder, Boom and Base with Forklift Slots	Building B - FMC Platform Area
LTS - '061	1	Lincoln	Idealarc DC-400	AC-743396			400 Amp Constant Voltage Constant Current DC Arc Welder with Lincoln LN-9 Wire Feeder (not in use)	Plant B - High Bay
LTS - '328	1	Lincoln	Idealarc DC-400	AC-722912			400 Amp Constant Voltage Constant Current DC Arc Welder with Lincoln LN-9 Wire Feeder	Building B - Low Bay Hood Area
LTS - '174	1	Lincoln	Idealarc DC-400	AC678952			400 Amp Constant Current Constant Voltage Mig Welder with Lincoln LN-7 Wire Feeder	Building F
LTS - '010	1	Miller	Deltaweld 452	LA016742	2000		450 Amp Constant Voltage DC Arc Welder with Miller 60 Series 24V Wire Feeder	Building A - Low Bay
LTS - '156	1	Miller	Deltaweld 452	LA016745	2000		450 Amp Constant Voltage DC Arc Welder with Miller 60 Series 24V Wire Feeder	Building D
LTS - '366	1	Miller	Deltaweld 452	LA016744	2000		450 Amp Constant Voltage DC Arc Welder with Miller 60 Series 24V Wire Feeder, Boom and Base with Forklift Slots	Building C
LTS - '376	1	Miller	Deltaweld 452	LA016746	2000		450 Amp Constant Voltage DC Arc Welder with Miller 60 Series 24V Wire Feeder	Building C
LTS - '015	1	Miller	Deltaweld 452	LA016743	2000		450 Amp Constant Voltage DC Arc Welder with Miller 60 Series 24V Wire Feeder with Boom and Base with Forklift Slots	Building A - Low Bay
LTS - '018	1	Miller	Deltaweld 452	LA016741	2000		450 Amp Constant Voltage DC Arc Welder with Miller 60 Series 24V Wire Feeder	Building A - Low Bay
LTS - '063	1	Miller	Deltaweld 452	LA016740	2000		450 Amp Constant Voltage DC Arc Welder with Miller 60 Series 24V Wire Feeder, Boom and Base with Forklift Slots	Plant A - High Bay
LTS - '081	1	Miller	Deltaweld 452	KK164081	1999		450 Amp Constant Voltage DC Arc Welder with Miller 60 Series 24V Wire Feeder	Building B - Hood Area
LTS - '006	1	Miller	Deltaweld 452	KK164080	1999		450 Amp Constant Voltage DC Arc Welder with Miller 60 Series 24V Wire Feeder	Plant A - High Bay
LTS - '325	1	Miller	Deltaweld 452	KK164079	1999		450 Amp Constant Voltage DC Arc Welder with Miller 60 Series 24V Wire Feeder	Building B - Low Bay Hood Area
LTS - '327	1	Miller	Deltaweld 452	KK164082	1999		450 Amp Constant Voltage DC Arc Welder with Miller 60 Series 24V Wire Feeder	Building B - Low Bay Hood Area
LTS - '175	1	Miller	Deltaweld 452	KJ174874	1998		450 Amp Constant Voltage DC Arc Welder with Miller 60 Series 24V Wire Feeder	Building D
LTS - '375	1	Miller	Deltaweld 452	KJ174875	1998		450 Amp Constant Voltage DC Arc Welder with Miller DS-60 24V Wire Feeder, Boom, 3-Door Cabinet and Base with Forklift Slots	Building C
LTS - '055	1	Miller	Deltaweld 452	KF929297	1996		450 Amp Constant Voltage DC Arc Welder with Miller DS-60 24V Constant Wire Feeder, Boom, 3-Door Cabinet and Base with Forklift Slots	Plant A - High Bay
LTS - '291	1	Miller	Deltaweld 452				450 Amp Constant Voltage DC Arc Welder (not in use)	Building B - High Bay Burning Area
LTS - '292	1	Miller	Deltaweld 452				450 Amp Constant Voltage DC Arc Welder (not in use)	Building B - High Bay Burning Area





1-877-886-0440 (*) 1-773-548-4131 (*) 1-773-548-2608 (FAX)

WWW.LOEBWINTERNITZ.COM

REF	QTY	OEM	MODEL	S/N	YEAR	EQUIP REF#	DESCRIPTION	LOCATION
LTS - '170	1	Miller	Deltaweld 651	KA767024	1990		650 Amp Constant Voltage DC Arc Welder with Miller S-54E Wire Feeder, Boom and Base with Forklift Slots	Building D
LTS - '241	1	Miller	Deltaweld 451	KF778347	1995		450 Amp Constant Voltage DC Arc Welder with Miller S-54E Wire Feeder	Building B - Low Bay Welding
LTS - '172	1	Miller	Deltaweld 451	JJ510831	1988		450 Amp Constant Voltage DC Arc Welder with Miller S-54E Wire Feeder	Building D
LTS - '178	1	Miller	Deltaweld 451	JJ458920	1988		450 Amp Constant Voltage DC Arc Welder with Miller S-54E Wire Feeder, Boom and Base with Forklift Slots	Building D
LTS - '244	1	Miller	Deltaweld 451	JJ510864	1988		450 Amp Constant Voltage DC Arc Welder with Miller JK-12 Wire Feeder	Building B - Low Bay Welding
LTS - '377	1	Miller	Deltaweld 451	JJ458949	1988		450 Amp Constant Voltage DC Arc Welder with Miller 60 Series 24V Wire Feeder, Boom, 3-Door Cabinet and Base with Forklift Slots	Building C
	1	Miller	Deltaweld 451	JJ510865	1988		450 Amp Constant Voltage DC Arc Welder with Miller S-54E Wire Feeder	Building D
LTS - '020	1	Miller	Deltaweld 451	JJ510837	1988		450 Amp Constant Voltage DC Arc Welder with Miller S-54E Wire Feeder	Building A - Low Bay
LTS - '289	1	Miller	Deltaweld 451	JJ458919			450 Amp Constant Voltage DC Arc Welder (not in use)	Building B - High Bay Burning Area
LTS - '290	1	Miller	Deltaweld 451	JJ458948			450 Amp Constant Voltage DC Arc Welder (not in use)	Building B - High Bay Burning Area
LTS - '413	1	Miller	Deltaweld 451	JJ510832			450 Amp Constant Voltage DC Arc Welder with Miller S-54E 24V Wire Feeder (not in use)	Building B - Maintenance Surplus - Outside Shed
LTS - '288	1	Miller	Deltaweld 450	JJ364568			450 Amp Constant Voltage DC Arc Welder (not in use)	Building B - High Bay Burning Area
LTS - '329	1	Miller	Dimensions452	KF929293	1995		450 Amp Constant Voltage Constant Current DC Arc Welder with Miller DS-60 Series 24V Wire Feeder, Boom and Base with Forklift Slots	Building B - Low Bay Hood Area
LTS - '173	1	Miller	Maxtron 450	KD458590	1993		450 Amp Constant Current Constant Voltage DC Inverter Arc Welder with Millermatic 30E Wire Feed	Building D
LTS - '411	1	Miller					AC/DC Gas Tungsen Welder (not in use)	Building B - Maintenance Surplus
LTS - '415	1	Airco					Gas Powered Welder (not in use)	Building B - Maintenance Surplus - Outside Shed
LTS - '162	1	Erico	ESS-500				Blue Arc Stud Welder	Building D
LTS - '166	1	Erico	ESS-500				Blue Arc Stud Welder	Building D
LTS - '428	1	Esab	MigMaster 250				250 Amp Wire Mig Welder	Building B - Maintenance
LTS - '378	1	Hobart	RCC-610	24RT-3509			600 Amp DC Welder	Building C
LTS - '285	1	Linde	450 Pulse	D85A-50556			450 Amp DC Arc Welder with Digimig Deluxe Wire Feeder (not in use)	Building B - High Bay Burning Area
WELDING POSIT	IONERS							
LTS - '168	1	Ari Hetra	HDML-6	080-20256			12,000 lb. Adjustable Welding Positioner, 2 HP Motor	Building D
LTS - '159	1						Rollover Welding Fixture with Tailstock on Tracks	Building D
LTS - '167	1	Aronson	HS6	74147			7,800 lb. Headstock Welding Positioner	Building D
LTS - '011	1	Reed	P25R	51A811			2,500 lb. Welding Positioner with Power Tilt and 48 in diameter Table (not in use)	Building F - Warehouse





WWW.LOEBWINTERNITZ.COM

REF	QTY	OEM	MODEL	S/N	YEAR	EQUIP REF#	DESCRIPTION	LOCATION
LTS - '013	1	Pandjiris	W305	PU5629B			Welding Positioner with Power Tilt and 40 in diameter Table	Building F -
								Warehouse
LTS - '250	1	Jetline					16 in Table Top Rotary Welding Positioner	Building F
LTS - '451	1	Cullen					6,000 pound Welding Positioner with 46 in x 46 in Platen (not in use)	Outside
LTS - '450	1	Ransome					Welding Positioner with 46 in x 46 in Platen (not in use)	Outside
LTS - '449	1						Welding Positioner with 36 in x 36 in Platen (not in use)	Outside
LTS - '326	1						Welding Positioner with 36 in Platen	Building B - Low
								Bay Hood Area
LTS - '293	1						Welding Positioner (not in use)	Building B - High
								Bay Burning Area
LTS - '294	1						Welding Positioner (not in use)	Outside - Back Lot
BRIDGE CRANES								
LTS - '153	1	Robbins and Myers	CT20-72-138-H2W	B0003364	2009		10 Ton Top Running Double Girder Bridge Crane, 56 ft Span, with Spacemaster Electric Cable	Building D
							Hoist, Radio Controlled	
LTS - '154	1	Robbins and Myers	CT20-72-138-R2W	B0003365	2009		10 Ton Top Running Double Girder Bridge Crane, 56 ft Span, with Spacemaster Electric Cable	Building D
							Hoist, Radio Controlled	
LTS - '103	1	Whiting		2112	1967		10 Ton Top Running Double Girder Fish Belly Riveted Bridge Crane, 60 ft Span, with P&H	Plant A - High Bay
							Electric Cable Hoist, Cab Operated	
LTS - '304	1						2 Ton Single Girder Underslung Bridge Crane with P&H 2 Ton Cable Hoist, 30 ft Span	Building B - Low
								Bay Machining
LTS - '331	1						2 Ton Top Running Single Girder Bridge Crane, 32 ft Span, with P&H Chain Hoist	Building B - Low
								Bay Hood Area
LTS - '434	1	Spanmaster					1 Ton Free Standing Underslung Bridge Crane, 30 ft Span, 54 ft Long with Coffing 1 Ton	Building E -
							Electric Chain Hoist	Warehouse
LTS - '021	1			7000-63			1 Ton Underslung Bridge Crane, 17 ft Span, with P&H 1 Ton Electric Cable Hoist with Pennant	Building A - Low
T TTO							Control	Bay
LTS - '022	1			7000-62			1 Ton Underslung Bridge Crane, 17 ft Span, with Coffing 1 Ton Electric Chain Hoist with	Building A - Low
I TO loca							Pennant Control	Bay Building A - Low
LTS - '023	1			7000-51			1 Ton Underslung Bridge Crane, 17 ft Span, with P&H 1 Ton Electric Cable Hoist with Pennant	
LTS - '024	1			1			Control 1 Ton Underslung Bridge Crane, 17 ft Span, with Coffing 1 Ton Electric Chain Hoist with	Bay Building A - Low
L13 - 024							Pennant Control	Bay
LTS - '025	1						1 Ton Underslung Bridge Crane, 17 ft Span, with Lodestar 1 Ton Electric Chain Hoist with	Building A - Low
115 - 025	1						Pennant Control	Bay
LTS - '305	1			1			1 Ton Single Girder Underlung Bridge Crane with Coffing Electric Chain Hoist, 30 ft Span	Building B - Low
110 303	1						1 Ton omigic officer officeriting Bridge of the with coming Electric officinity 10000, 30 ft optim	Bay Machining
LTS - '306	1						1 Ton Single Girder Underlung Bridge Crane with Coffing Electric Chain Hoist, 30 ft Span	Building B - Low
								Bay Machining
LTS - '330	1						1 Ton Underslung Bridge Crane with Coffing 1 Ton Electric Chain Hoist	Building B - Low
								Bay Hood Area
LTS - '348	1						1 Ton Underslung Bridge Crane, 12 ft Span, with Coffing Electric Chain Hoist	Building B - FMC
								Platform Area
JIB CRANES (Floor	r Type & Post	Mounted)			•			•
LTS - '350	1			I			1 Ton Floor Mounted Jib Boom with Coffing 1 Ton Electric Chain Hoist	Building B - FMC
								Platform Area
LTS - '351	1						1 Ton Floor Mounted Jib Boom with Coffing 1 Ton Electric Chain Hoist	Building B - FMC
								Platform Area
LTS - '308	1						Floor Mounted Jib Boom with Coffing 1/2 Ton Electric Chain Hoist	Building B - Low
								Bay Machining





1-877-886-0440 (*) 1-773-548-4131 (*) 1-773-548-2608 (FAX)

WWW.LOEBWINTERNITZ.COM

REF	QTY	OEM	MODEL	S/N	YEAR	EQUIP REF#	DESCRIPTION	LOCATION
LTS - '248	1						Floor Mounted Jib Boom with 1/2 Ton Electric Chain Hoist	Building B - Low Bay Welding
LTS - '183	1	Contrx					1 Ton Column Mounted Jib Boom with Coffing 1 Ton Electric Chain Hoist	Building D
LTS - '184	1	Contrx					1 Ton Column Mounted Jib Boom with Coffing 1 Ton Electric Chain Hoist	Building D
LTS - '185	1	Contrx					1 Ton Column Mounted Jib Boom with Coffing 1 Ton Electric Chain Hoist	Building D
LTS - '186	1	Contrx					1 Ton Column Mounted Jib Boom with Coffing 1 Ton Electric Chain Hoist	Building D
LTS - '187	1	Contrx					1 Ton Column Mounted Jib Boom with Coffing 1 Ton Electric Chain Hoist	Building D
LTS - '188	1	Contrx					1 Ton Column Mounted Jib Boom with Coffing 1 Ton Electric Chain Hoist	Building D
LTS - '189	1	Contrx					1 Ton Column Mounted Jib Boom with Coffing 1 Ton Electric Chain Hoist	Building D
LTS - '190	1	Contrx					1 Ton Column Mounted Jib Boom with Coffing 1 Ton Electric Chain Hoist	Building D
LTS - '191	1	Contrx					1 Ton Column Mounted Jib Boom with Coffing 1 Ton Electric Chain Hoist	Building D
LTS - '192	1	Contrx					1 Ton Column Mounted Jib Boom with Coffing 1 Ton Electric Chain Hoist	Building D
LTS - '193	1	Contrx					1 Ton Column Mounted Jib Boom with P&H 1 Ton Electric Cable Hoist	Building D
LTS - '194	1	Contrx					1 Ton Column Mounted Jib Boom with Coffing 1 Ton Electric Chain Hoist	Building D
LTS - '195	1	Contrx					1 Ton Column Mounted Jib Boom with Coffing 1 Ton Electric Chain Hoist	Building D
LTS - '196	1	Contrx					1 Ton Column Mounted Jib Boom with Coffing 1 Ton Electric Chain Hoist	Building D
LTS - '197	1	Contrx					1 Ton Column Mounted Jib Boom with Coffing 1 Ton Electric Chain Hoist	Building D
LTS - '198	1	Contrx					1 Ton Column Mounted Jib Boom with CM 1 Ton Electric Chain Hoist	Building D
LTS - '199	1	Contrx					1 Ton Column Mounted Jib Boom with Coffing 1 Ton Electric Chain Hoist	Building D
LTS - '200	1	Contrx					1 Ton Column Mounted Jib Boom with Coffing 1 Ton Electric Chain Hoist	Building D
LTS - '113	1	Contrx					1 Ton Column Mounted Jib Boom with Lodestar 1 Ton Electric Chain Hoist with Pennant	Plant A - High Bay
110 113		Contra					Control	Trancia Trigii Day
LTS - '115	1	Contrx					1 Ton Column Mounted Jib Boom with P&H 1 Ton Electric Cable Hoist with Pennant Control	Plant A - High Bay
LTS - '105	1						1 Ton Column Mounted Jib Boom with P&H 1 Ton Electric Cable Hoist with Pennant Control	Plant A - High Bay
LTS - '106	1						1 Ton Column Mounted Jib Boom with Coffing 1 Ton Electric Chain Hoist with Pennant Control	Plant A - High Bay
LTS - '107	1						1 Ton Column Mounted Jib Boom with Coffing 1 Ton Electric Chain Hoist with Pennant Control	Plant A - High Bay
LTS - '108	1						1 Ton Column Mounted Jib Boom with Coffing 1 Ton Electric Chain Hoist with Pennant	Plant A - High Bay
							Control	
LTS - '109	1						1 Ton Column Mounted Jib Boom with P&H 1 Ton Electric Cable Hoist with Pennant Control	Plant A - High Bay
LTS - '110	1						1 Ton Column Mounted Jib Boom with P&H 1 Ton Electric Cable Hoist with Pennant Control	Plant A - High Bay
LTS - '111	1						1 Ton Column Mounted Jib Boom with Yale 1 Ton Electric Chain Hoist with Pennant Control	Plant A - High Bay
LTS - '112	1						1 Ton Column Mounted Jib Boom with Yale 1 Ton Electric Chain Hoist with Pennant Control	Plant A - High Bay
LTS - '114	1						1 Ton Column Mounted Jib Boom with Coffing 1 Ton Electric Chain Hoist with Pennant Control	Plant A - High Bay
LTS - '116	1						1 Ton Column Mounted Jib Boom with Coffing 1 Ton Electric Chain Hoist with Pennant Control	Plant A - High Bay
LTS - '117	1						1 Ton Column Mounted Jib Boom with P&H 1 Ton Electric Cable Hoist with Pennant Control	Plant A - High Bay
LTS - '118	1						1 Ton Column Mounted Jib Boom with Coffing 1 Ton Electric Chain Hoist with Pennant Control	Plant A - High Bay
LTS - '119	1						1 Ton Column Mounted Jib Boom with Coffing 1 Ton Electric Chain Hoist with Pennant Control	Plant A - High Bay





WWW.LOEBWINTERNITZ.COM

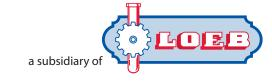
REF	QTY	OEM	MODEL	S/N	YEAR	EQUIP REF#	DESCRIPTION	LOCATION
LTS - '282	1						1 Ton Column Mounted Jib with Coffing 1 Ton Electric Chain Hoist	Building B - High
								Bay Burning Area
LTS - '381	1						1 Ton Column Mounted Jib Boom with Coffing 1 Ton Electric Chain Hoist	Building C
LTS - '382	1						1 Ton Column Mounted Jib Boom with Yale 1 Ton Electric Chain Hoist	Building C
LTS - '383	1						1 Ton Column Mounted Jib Boom with P&H 1 Ton Electric Cable Hoist	Building C
LTS - '384	1						1 Ton Column Mounted Jib Boom with Coffing 1 Ton Electric Chain Hoist	Building C
LTS - '385	1						1 Ton Column Mounted Jib Boom with Yale 1 Ton Electric Chain Hoist	Building C
LTS - '386	1						1 Ton Column Mounted Jib Boom with Yale 1 Ton Electric Chain Hoist	Building C
LTS - '387	1						1 Ton Column Mounted Jib Boom with Coffing 1 Ton Electric Chain Hoist	Building C
L ₃	1						1 Ton Column Mounted Jib Boom with Coffing 1 Ton Electric Chain Hoist with Pennant	Plant A - High Bay
· ·							Control	
L4	1						1 Ton Column Mounted Jib Boom with P&H 1 Ton Electric Cable Hoist with Pennant Control	Plant A - High Bay
COORDINATE ME	EASURMENT M	IACHINES						
LTS - '003	1	Faro	SMX3500	4300	2007		Laser Tracker in Crate with Tri-Pod (not in use)	Building F -
								Warehouse
L7	1	Metronor		S1258600379			Solo Portable Coordinate Measuring Machine	Front Office
								Conference Room
INSPECTION EQU	JIPMENT		<u> </u>			ļ		
L ₅	1	Formula 62					Vibratory Stress Reliever	Inspection Area
PRESSES	•	•		•		•	· · · · · · · · · · · · · · · · · · ·	
LTS - '368	1	Watson					4-Post Down Acting Press with 26 x 26 Platen and Link Lite 2 Safety System	Building C
LTS - '440	1	Vidtoon					50 Ton Hydraulic Frame Press	Building E -
115 - 440	1						50 Toll Hydraulic France Fress	Warehouse
LTS - '423	1	Atlas	3A1				Manual Mandrel Arbor Press	Building B -
110 423	1	Titlus	3711				Handi Handici Indoi 11055	Maintenance
TORCH CUTTERS								Maintenance
LTS - '017	1	Linde	CM-56-96C/LCNC	74-4-218	1974		8-Head Oxy Acetylene Cutting Machine with 8 ft wide Tracing Table	Building A - Low
,				' ' '				Bay
LTS - '246	1	Ultraline					Torch Track Burner Gas Cutting Machine	Building B - Low
	1	Citramic					Total Truck Burnor our Cutting Fruening	Bay Welding
LTS - '247	1	Ultraline					Torch Track Burner Gas Cutting Machine	Building C
GRINDERS								1
LTS - '001	1	Rand-Bright	SSB-36X75	1737-4017			36 in wide Belt Slag Grinder with (2) Top Belts and Stainless Steel Brush (not in use)	Building F -
L15 - 001	1	Kand-Dright	35D-30A/5	1/3/-401/			30 in wide beit stag offinder with (2) Top beits and stafficss steel brush (not in use)	Warehouse
LTS - '425	1	Dayton	6Y001A				Combination 6 in Belt and 9 in Disc Sander	Building B -
-0	-	,						Maintenance
LTS - '390	1	Dayton	6Y001A				Combination 6 in Belt and 9 in Disc Sander	Building C
LTS - '310	1	Setco	010011		1		1 HP Double End Pedestal Grinder	Building B - Low
	•							Bay Machining
LTS - '424	1	Wissota					3/4 HP Double End Pedestal Grinder	Building B -
ı~∸~ ⊤ ~ †	1	1110000					0/7 204010 2114 1 0400441 0111401	Maintenance
							1/2 HP Double End Pedestal Grinder	Building B -
	1	Wilton				1	11/2 111 Double Elia i caestai Officel	punung D -
LTS - '422	1	Wilton					,	
LTS - '422	1	Wilton						Maintenance
	1	Wilton					18 in Double End Grinder (not in use)	





W W W. L O E B W I N T E R N I T Z . C O M

REF	QTY	OEM	MODEL	S/N	YEAR	EQUIP REF#	DESCRIPTION	LOCATION
LTS - '410	1	Hammond	W10	5257			10 in Double End Carbide Grinder (not in use)	Building B -
								Maintenance
								Surplus - Outside
								Shed
LTS - '391	1	Dayton	4Z909E				8 in Double End Bench Grinder	Building C
LTS - '032	1	Dayton	4Z909C				8 in Double End Bench Grinder	Building A - Low
								Bay
LTS - '027	1					4827	Single End Pedestal Grinder	Building A - Low
								Bay
LTS - '419	1						Tool Grinder	Building B -
								Maintenance
LTS - '028	1						2 1/2 in Horizontal Belt Grinder	Building A - High
								Bay
DRILL PRESSES								
LTS - '309	1	Westward					20 in 12-Speed Drill Press with 16 in x 16 in Table	Building B - Low
								Bay Machining
LTS - '030	1	Walker-Turner		52E3A4			20 in Floor Drill, 1 HP, 15 1/2 in x 18 in Table	Building A - Low
								Bay
LTS - '311	1	Craftsman					17 in 16-Speed Floor Drill, 1 1/2 HP, 12 in x 12 in Table	Building B - Low
								Bay Machining
LTS - '421	1	Craftsman					17 in 16-Speed Floor Drill, 1 1/2 HP, 12 in x 12 in Table	Building B -
								Maintenance
LTS - '322	1	Craftsman					15 in 12-Speed Drill Press, 1 HP	Building B - Low
								Bay Machining
LTS - '388	1	Westward					15 in Bench Type Drill Press with 12 1/2 in diameter Table	Building C
ABRASIVE CUT-O	FF SAWS							
LTS - '034	1	Sever-It	7				8 in Abrasive Chop Saw, 3 HP	Building A - Low
			ľ					Bay
LTS - '426	1	Sever-It	7				8 in Abrasive Chop Saw, 3 HP	Building B -
								Maintenance
MITER SAWS								
LTS - '201	1	Hitachi					10 in. Miter Saw	Building D
RADIAL ARM SAV	WS	•	•	•				·
LTS - '287	1	Beach					22 in Radial Arm Saw with Table (not in use)	Building B - High
								Bay Burning Area
GAS MIXERS		•	•	•		<u> </u>		
LTS - '370	1	Thermo	6105CA	21873			2,000 SCFM Gas Mixer	Building C
LTS - '371	1	Thermo	8500CA	18019			750 SCFM Gas Mixer	Building C
POWER SUPPLIE	S		1-0		<u> </u>		170	
LTS - '054	1	Enerpac	PAM1042				1-1/2 HP Hydraulic Power Supply with Jacks and Cart	Plant A - High Bay
215 034		Lifetpue	171111042				1 1/2 111 Hydraune Fower Supply With Such Sund Sure	Transfir Buy
LTS - '120	1	SPX	Powerteam				1-1/2 HP Hydraulic Power Supply with Jacks and Cart	Building D
LTS - '053	1	SPX	Towercam				1-1/2 HP Hydraulic Power Supply with Jacks and Cart	Building B -
115 055		D1 74					1 1/2 111 Hydraune Fower Supply With backs and Care	Maintenance
								Surplus
LTS - '339	1	SPX					1-1/2 HP Hydraulic Power Supply with Jacks and Cart	Building B - Low
210 339	1	\(\frac{1}{2}\)					1 1/2 111 11/ditadic 1 onel supply militades and out	Bay Hood Area
WELDING ACCES	SORIES		1					Day Hood Hed
LTS - '029	1						62 in x 14 ft T-Slot Welding Table	Building A - Low
1110 - 029	1						102 III A 14 II 1-SIOI WEIGHIG TADIE	
L		1						Bay





WWW.LOEBWINTERNITZ.COM

REF	QTY	OEM	MODEL	S/N	YEAR	EQUIP REF#	DESCRIPTION	LOCATION
LTS - '130	1						36 in x 7 ft Steel Acorn Type Welding Table	Plant A - High Bay
LTS - '338	1						44 in x 20 ft Steel Welding Fixture Table with Clamping	Building B - Low Bay Hood Area
LTC 'ook							0.4 in v. 100 in v. 0 in Ctool Toble with Clemping Firetunes	
LTS - '036							34 in x 108 in x 3 in Steel Table with Clamping Fixtures	Building A - Low Bay
LTS - '144	1						32 in x 138 in Steel Welding Fixture Table with Clamping	Outside - Back Lot
LTS - '151	1						15 in x 14 ft Steel Welding Fixture Table with Clamping	Plant A - High Bay
LTS - '235	1						8 in x 23 ft Steel Welding Fixture Table	Building D
LTS - '299	1	Miller					Welding Machine Test Panel	Building B - High
110 - 299		WINCI					Welding Machine Test Fanci	Bay Burning Area
LTS - '210	22						Welding Screens	Building D
LTS - '138	16						Welding Screens	Plant A - High Bay
LTS - '041	9						Welding Screens	Building A - Low
								Bay
LTS - '251	8						Welding Screens	Building B - Low Bay Welding
LTS - '405	6						Welding Screens	Building C
LTS - '278	2						Welding Screens	Building B - High Bay Burning Area
FORK LIFTS								24, 2411118, 12.04
LTS - '454	1	TCM	EG30T6	A36173665			3-Stage Propane Riding Forklift, 189 in Reach Height, Side Shift and Enclosure	Throughout
LTS - '456	1	Yale	E03010	A301/3005			3-Stage Propane Riding Forklift 3-Stage Propane Riding Forklift	Throughout
VEHICLES		Taic			ļ		13-Stage Fropanc Riding Forkint	Tilloughout
No I.D.	1	Chevrolet	Silverado 1500	1GCEC14VX6E291	2006		2WD Regular Cab W/T Pick-Up Truck, with Ladder Rack, Bed Light, X-Line Spray-On Truck	Building E -
NO 1.D.	1	Cheviolet	Silverado 1500	076	2000		Bed Liner, 54,412 Miles (at Time of Description)	Warehouse
	1	Venture Welding		368315			Tandem Axle Mobile Office Trailer	Building C
TRAILERS	1	venture werding		[300313			Tandem Tixic Mobile Office Transi	Dunaing C
LTS - '448	<u></u>	H & S					7 ft x 20 ft Pneumatic Wheel Trailers, 24,000 Capacity	Outside
AIR COMPRESSO	3 RS	11 & 5					/ it x 20 it i ficultatic wheel francis, 24,000 capacity	Outside
LTS - '323	1	Quincy	QSI-245ANA31B	95900	1999		50 HP Rotary Screw Air Compressor, 69,359 hours	Building B - Low
								Bay Compressor Room
LTS - '444	1	Ingersoll Rand	SS-5	A063091			5 HP Vertical Tank Mounted Air Compressor	Building E -
		_						Warehouse
LTS - '324	1	Zeks	250HSEA400	145591-3			250 SCFM Compressed Air Dryer with Vertical Air Receiving Tank	Building B - Low Bay Compressor
								Room
MATERIAL HAND	NI INC							
MATERIAL HAND	DLING	YAZ 11	TATAL CONT			<u> </u>	7'0' 35 1'	In '11' n xx' 1
MATERIAL HAND LTS - '281	DLING 1	Walker	WM 13PB				Lifting Magnetic	Building B - High Bay Burning Area
	DLING 1 11	Walker	WM 13PB				Lifting Magnetic Lifting Magnets	
LTS - '281 LTS - '123	11	Walker	WM 13PB				Lifting Magnets	Bay Burning Area Plant A - High Bay
LTS - '281	1 11 2 2 2	Walker	WM 13PB					Bay Burning Area





WWW.LOEBWINTERNITZ.COM

REF	QTY	OEM	MODEL	S/N	YEAR	EQUIP REF#	DESCRIPTION	LOCATION
LTS - '393	2						Lifting Magnets	Building C
LTS - '274	1						13 ft 7 1/2 Ton Spreader Bar	Building D - On Floor
LTS - '052	1						Hoist Lifting Forklift Attachment	Plant A - High Bay
LTS - '226	1	Caterpillar					Hydraulic Pallet Jack	Building D
LTS - '121	1	Dayton					Hydraulic Pallet Jack	Plant A - High Bay
LTS - '263	1						Hydraulic Pallet Jack	Building B - Low Bay Welding
LTS - '129	2						30 in x 30 in Die Lift Tables	Plant A - High Bay
LTS - '414	1	Genie					Mix-N-Match Lift (not in use)	Building B - Maintenance Surplus
LTS - '146	3						A-Frame Carts	Plant A - High Bay
LTS - '134	1						A-Frame Cart	Plant A - High Bay
LTS - '147	1						Banding Cart, with Strapping Tool	Plant A - High Bay
LTS - '229	1						Banding Cart with Strapping Tool	Building D
LTS - '268	1						Banding Cart with Strapping Tool	Building B - Low
								Bay Welding
LTS - '399	1						Banding Cart with Strapping Tool	Building C
LTS - '442	2						Banding Cart with Strapping Tool	Building E -
								Warehouse
LTS - '277	2						Self Dumping Steel Scrap Hoppers	Building B - High Bay Burning Area
LTS - '211	1						Self Dumping Scrap Hopper	Building D
LTS - '312	1						Self Dumping Steel Scrap Hopper	Building B - Low
								Bay Machining
LTS - '396	1						Self Dumping Steel Scrap Hopper	Building C
LTS - '297	1						Steel Sheet Racks, (34) Uprights	Building B - High Bay Burning Area
LTS - '296	1						46 in x 10 ft x 8 ft Steel 2-Tier Rack	Building B - High Bay Burning Area
LTS - '319	1						7-Tier Steel Rack	Building B - Low Bay Machining
LTS - '225	3				†		58 in x 16 ft Steel Stackable Stands	Building D
LTS - '395	1						Roller Conveyor	Building C
LTS - '265	12						Steel Part Bins	Building A - High
								Bay
LTS - '224	2						Metal Hand Truck	Building D
LTS - '394	1						Metal Hand Truck	Building C
LTS - '443	1						Metal Hand Truck	Building E -
1.5								Warehouse
LTS - '459	1	Club Car	33	AQ0734-800574			Electric Golf Cart	Throughout





W W W. L O E B W I N T E R N I T Z . C O M

REF	QTY	OEM	MODEL	S/N	YEAR	EQUIP REF#	DESCRIPTION	LOCATION
FLOOR SWEEPER	S							
LTS - '460	1	Tennant	186				Walk Behind Propane Floor Sweeper	Building C
DUST COLLECTO	RS							-
LTS - '364	1	Torit	Downflo Oval 1				Dust Collector	Building C
FINISHING EQUI	PMENT							, <u> </u>
LTS - '249	1	Paasche	ABS-3				3 ft x 3 ft x 3 ft Spray Booth with Blower	Building B - Low Bay Welding
PALLET RACKING	}							Duy Welding
LTS - '437	35	1	<u> </u>		T T		Sections of 42 in x 8 ft x 12 ft Steel Pallet Racking, 3-Tier High and Grating	Building E -
	33							Warehouse
LTS - '438	9						Sections of 48 in x 12 ft x 8 ft Heavy Duty Steel Pallet Racking, 2-Tier High	Building E - Warehouse
LTS - '005	10						Sections of 42 in x 8 ft x 13 ft Steel Pallet Racking, 3-Tier high, with Grating	Building F - Warehouse
LTS - '439	12						Sections of 36 in x 8 ft x 10 ft Steel Pallet Racking, 3-Tier High	Building E - Warehouse
LTS - '337	2						Sections of 36 in x 8 ft x 10 ft Steel Pallet Racking	Building B - Low Bay Hood Area
LTS - '253	3						36 in x 9 ft x 12 ft Steel Pallet Racking	Building B - Low Bay Welding
LTS - '206	0						Sections of 36 in x 8 ft x 4 ft Pallet Racking	Building D
LTS - '359	1						36 in x 8 ft x 4 ft Steel Pallet Rack	Building B - FMC
113 - 359							30 III x o It x 4 It Steel Fallet Rack	Platform Area
LTS - '231	3						Sections of 30 in x 8 ft x 30 in Pallet Racking used for Fixture Table	Building D
LTS - '143	3						Cantilever Racks	Plant A - High Bay
LTS - '397	2						Cantilever Racks	Building C
LTS - '447	7						Cantilever Racks	Outside
LTS - '234	1						Steel Rack with Part Bins	Building D
STEEL TABLES								
LTS - '389	1						60 in x 17 ft x 1 in Steel Table	Building C
LTS - '135	1						60 in x 139 in x 1-1/4 in Steel Table	Outside - Back Lot
LTS - '403	1						52 in x 28 ft x 3/4 in Steel Table	Building C
LTS - '262	1						52 in x 104 in x 1 in Steel Table	Outside - Back Lot
LTS - '047	1						48 in x 55 in x 3/4 in Steel Table with Wilton 6 in Bench Vise	Building A - Low Bay
LTS - '218	1						47 in x 105 in Steel Tables	Building D
LTS - '341	1						46 in x 60 in Steel Table	Building B - Low
LTS - '035	1						45 in x 88 in x 1-1/4 in Steel Table	Bay Hood Area Outside - Back Lot
LTS - '357	1						45 in x 68 in x 1-3/8 in Steel Table	Building B - FMC
								Platform Area
LTS - '227	1						44 in x 8 ft Steel Table	Building D
LTS - '267	1						43 in x 13 ft x 1 in Steel Table	Building B - Low Bay Welding
LTS - '257	1						42 in x 69 in Steel Table	Building B - Low Bay Welding
LTS - '334	1						40 in x 57 in Steel Table	Building C
LTS - '236	1			1			40 in x 48 in Steel Table	Building D





WWW.LOEBWINTERNITZ.COM

REF	QTY	OEM	MODEL	S/N	YEAR	EQUIP REF#	DESCRIPTION	LOCATION
LTS - '356	1						39 in x 62 in Steel Table	Building B - FMC
r ma							' (' O Im)	Platform Area
LTS - '333	1						39 in x 60 in Steel Table	Building B - Low Bay Hood Area
LTS - '044	1						36 in x 8 ft Steel Table	Building A - Low
115 - 044	1						30 III X 6 It otect Table	Bay
LTS - '212	1						36 in x 72 in Steel Table with Bench Vise	Building D
LTS - '258	1						36 in x 67 in Steel Table	Building B - Low
_								Bay Welding
LTS - '209	1						36 in x 61 in Steel Table with 5-Drawer Flat File	Building D
LTS - '142	1						36 in x 44 in Steel Table	Plant B - High Bay
LTS - '259	1						36 in x 44 in Steel Table	Building B - Low
9								Bay Welding
LTS - '148	1						36 in x 10 ft Steel Table	Plant A - High Bay
LTS - '228	1						34 in x 92 in x 3 in Steel Table	Building D
LTS - '208	1						33 in x 44 in Steel Table	Building D
LTS - '340	1						32 in x 12 ft Steel Table	Building B - Low
								Bay Hood Area
LTS - '406	1						38 in x 112 in x 3/4 in Steel Table	Building C
LTS - '043	1						31 in x 7 ft Steel Table	Building A - Low
								Bay
LTS - '266	1						30 in x 7 ft Steel Table	Building B - Low
r ma							' (Ary Im or Ivy I D I	Bay Welding
LTS - '317	1						30 in x 6 ft Wood Top Steel Work Bench	Building B - Low Bay Machining
LTS - '430	3						28 in x 70 in Steel Work Bench with Bench Vise	Building B -
	ľ							Maintenance
LTS - '222	1						26 in x 76 in Steel Table with (18) Part Bins	Building D
LTS - '401	1						24 in x 68 in Steel Table	Building B - Low
								Bay
LTS - '255	1						24 in x 51 in Steel Table	Building B - Low
								Bay Welding
LTS - '256	1						21 in x 72 in Steel Table	Building B - Low
								Bay Welding
LTS - '150	1						20 in x 48 in Steel Table	Plant A - High Bay
LTS - '145	4						19 in x 67 in Steel Table	Plant A - High Bay
LTS - '214	1						18 in x 10 ft Steel Table	Building D
LTS - '318	1						18 in x 74 in Steel Table with 5 in Bench Vise	Building B - Low
110 - 310	1						10 III x /4 III Steel Table with 5 III belieff vise	Bay Machining
LTS - '042	1						18 in x 45 in Steel Table	Building A - Low
·								Bay
LTS - '128	1						16 in x 7 ft Steel Table	Plant A - High Bay
MISCELLANEOUS			<u> </u>					
LTS - '321	2						Magnetic Drills	Building B - Low
_								Bay Machining





WWW.LOEBWINTERNITZ.COM

REF	QTY	OEM	MODEL	S/N	YEAR	EQUIP REF#	DESCRIPTION	LOCATION
LTS - '215	1						Magnetic Drill	Building B - Room Behind Drill Press
LTS - '400	1						Magnetic Drill	Building B - Maintenance
LTS - '429	3	Kennedy					Tool Chest with Tool Box on Wheels	Building B - Maintenance
LTS - '223	13						Wall Mounted Hose Reels	Building D
LTS - '039	1						Wall Mounted Hose Reel	Building A - Low Bay
LTS - '354	1						11-Step Portable Metal Warehouse Ladder	Building A - High Bay
LTS - '352	1	Louisville					10-Step Portable Metal Warehouse Ladder	Building E - Warehouse
LTS - '126	1	EGA					7-Step Portable Metal Warehouse Ladder	Plant A - High Bay
LTS - '237	1	EGA					7-Step Portable Metal Warehouse Ladder	Building D
LTS - '298	2	Werner					6 ft Fiberglass and Aluminum Step Ladders	Building B - High Bay Burning Area
LTS - '431	2	Werner					6 ft Fiberglass and Aluminum Step Ladder	Building B - Maintenance
LTS - '122	1	Werner					6 ft Fiberglass and Aluminum Step Ladder	Plant A - High Bay
LTS - '220	4						5-Step Portable Steel Warehouse Ladders	Building D
LTS - '213	12						Pedestal Floor Fans	Building D
LTS - '038	6						Pedestal Floor Fans	Building A - Low Bay
LTS - '141	5						Pedestal Floor Fans	Plant A - High Bay
LTS - '252	3						Pedestal Floor Fans	Building B - Low Bay Welding
LTS - '314	3						Pedestal Floor Fans	Building B - Low Bay Machining
LTS - '402	3						Pedestal Floor Fans	Building C
LTS - '355	2						Pedestal Floor Fans	Building B - FMC Platform Area
LTS - '335	1						Pedestal Floor Fan	Building B - Low Bay Hood Area
LTS - '441	1						Pedestal Floor Fan	Building E - Warehouse
LTS - '279	1						Floor Fan	Building B - High Bay Burning Area
LTS - '264	1						40 in x 12 ft x 8 ft Steel 2-Tier Shelf	Building B - Low Bay Welding
LTS - '040	2						20 in x 100 in Steel Shelf with 5 in Bench Vise	Building A - Low Bay
LTS - '361	1						24 in x 60 in x 6 ft Chrome and Wire Shelf	Building B - FMC Platform Area
LTS - '398	1						48 in x 7 ft Steel 2-Tier Rack	Building C





1-877-886-0440 (*) 1-773-548-4131 (*) 1-773-548-2608 (FAX)

WWW.LOEBWINTERNITZ.COM

REF	QTY	OEM	MODEL	S/N	YEAR	EQUIP REF#	DESCRIPTION	LOCATION
LTS - '445	3						Steel Racks with Part Bins	Building E - Warehouse
LTS - '140	3						Sections of Steel Shelving	Plant A - High Bay
LTS - '315	1						Steel Shelf	Building B - Low Bay Machining
LTS - '205	4						A-Frame Carts	Building D and
LTS - '137	1						2-Tier Utility Cart	Low Bay A Plant A - High Bay
LTS - '295	1						30 in x 60 in Flatbed Cart	Building B - High Bay Burning Area
LTS - '320	2						Wood Flatbed Carts	Building B - Low Bay Machining
LTS - '149	7						Steel Stands with Pegboard	Plant A - High Bay
LTS - '203	Q			1			Steel Stands with Pegbaord	Building D
LTS - '260	2						Steel Stands with Pegboard	Building B - Low Bay Welding
LTS - '404	2						Steel Stands with Pegboard	Building C
LTS - '125	24						Steel Work Horses	Plant B - High Bay
LTS - '207	20						Steel Work Horses	Building D
LTS - '037	8						Steel Work Horses	Building A - Low Bay
LTS - '254	18						Steel Work Horses	Building B - Low Bay Welding
LTS - '280	4						Steel Work Horses	Building B - High Bay Burning Area
LTS - '392	16					+	Steel Work Horses	Building C
LTS - '313	6						Steel Work Horses	Building C
LTS - '048	1						3-Door Steel Cabinet	Building A - Low Bay
LTS - '132	1						2-Door Steel Cabinet	Plant A - High Bay
LTS - '316	1						Steel Cabinet	Building B - Low Bay Machining
LTS - '046	4						Steel Blueprint Stands	Building A - Low
LTS - '204	6						Steel Blueprint Stands	Bay Building D and
LTS - '133	1						Metal Foreman's Desk	Low Bay A Plant B - High Bay
LTS - '219	2						6-Section Steel Lockers	Building D
LTS - '232	2						Blowers	Building D
LTS - '238	Lot						Miscellaneous in A & D Buildings including Clamps, Power and Hand Tools, Lifting Chains, Tooling, Mechanics, Dolly, Etc.	Building D
LTS - '407	Lot						Miscellaneous in B & C Buildings including Clamps, Power and Hand Tools, Lifting Chains, Tooling, Mechanics, Dolly, Etc.	Building C





1-877-886-0440 (\$\infty\$ 1-773-548-4131 (\$\infty\$ 1-773-548-2608 (FAX)

WWW.LOEBWINTERNITZ.COM

REF	Q	TY	OEM	MODEL	S/N	YEAR	EQUIP REF#	DESCRIPTION	LOCATION
LTS - '432	Lo	ot						Miscellaneous in Maintanence, to Include: Cabinets, Shelving, Stands, Power and Hand Tools,	Building B -
								Fans, Hand Truck, Lockers, Etc.	Maintenance

